
A SignWriting Children's Story





Workbook & Coloring Book In American Sign Language



SígnWrítíng Level 1

A SignWriting Children's Story Goldílocks & The Three Bears

### Workbook & Coloring Book SignWriting Level 1

Book Design & SignWriting Levels by Valerie Sutton

American Sign Language by Darline Clark Gunsauls

Illustrations by Ida Candelaria and Robin and Tom Christ

#### ISBN: 978-0-914336-43-3 Fifth Edition

Copyright © 1996, 1997, 1998, 2009 Center for Sutton Movement Writing, Inc. All Rights Reserved

SignWriting Symbols by Valerie Sutton SignPuddle Software by Stephen E. Slevinski, Jr

Thanks to the Legler Benbough Foundation for sponsoring the development of this book in 1997.

This storybook is a part of the **SignWriting Literature Project**. Read it on the web, or download the document for printing: http://www.SignWriting.org/library/children/Goldilocks.html



All publications in the SignWriting Literature Project are free to use under the Creative Commons Share-Alike License.




Published by The SignWriting Press

http://www.SignWriting.org/shop

The SignWriting Literature Project http://www.SignWriting.org/literature

**Deaf Action Committee for SignWriting** http://www.SignWriting.org/deaf

**Center for Sutton Movement Writing, Inc.** an educational 501c3 non-profit organization P.O. Box 517 •La Jolla • CA • 92038-0517 • USA voice phone: 858-456-0098 • fax: 858-456-0020 SignWriting.org • SignBank.org • SignPuddle.org Email: sutton@signwriting.org • Skype: valeriesutton



# Goldílocks & The Three Bears

Workbook & Coloring Book SignWriting Level 1

Book Design & SignWriting Levels by Valerie Sutton

American Sign Language by Darline Clark Gunsauls

Illustrations by Ida Candelaria and Robin and Tom Christ

Signs Written with SignPuddle Software http://www.signbank.org/signpuddle

A SígnWrítíng Chíldren's Story



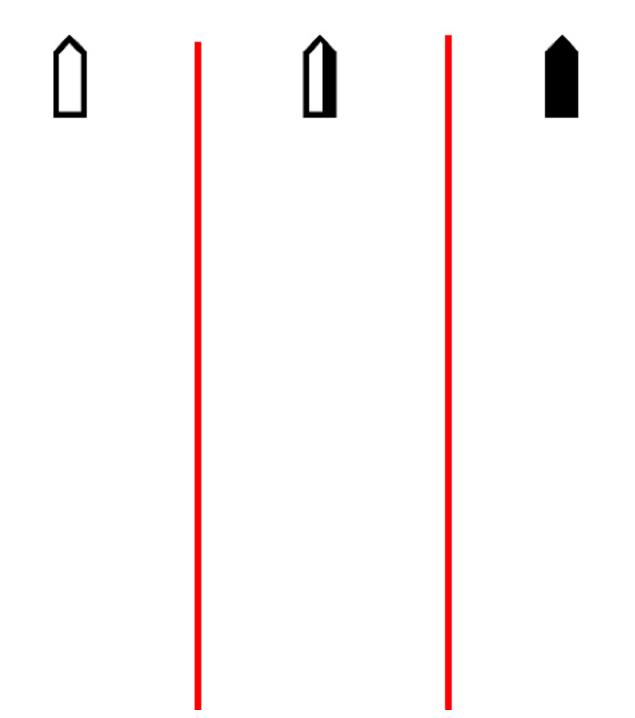






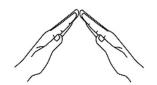


Write a row of each symbol.















Movement Left Hand



Movement Right Hand



house

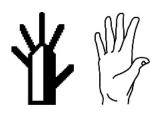














Write a row of each symbol.







Touch Contact Symbol



Touch Twice Forehead Area



Touch Twice Chin Area



## Eyebrows Up





## Mama



لمل



Spread Fingers Bent In Claw Hand Crossed Arms



Scratching Motion Finger Joints Bend "Close-Close"



## bears







Two Flat Hands Tiny Space Means Hands Are Parallel To The Floor



Both Arms Move Side To Side Together Like Rocking A Baby



baby

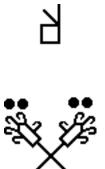
C → →































ĩĩ







# too hot!











Movement Down With A Rotation




hot!

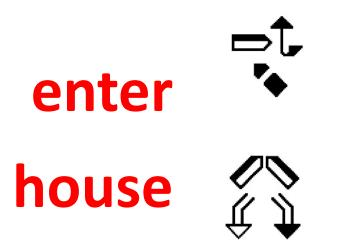
Two Flat Hands Palms Face Floor




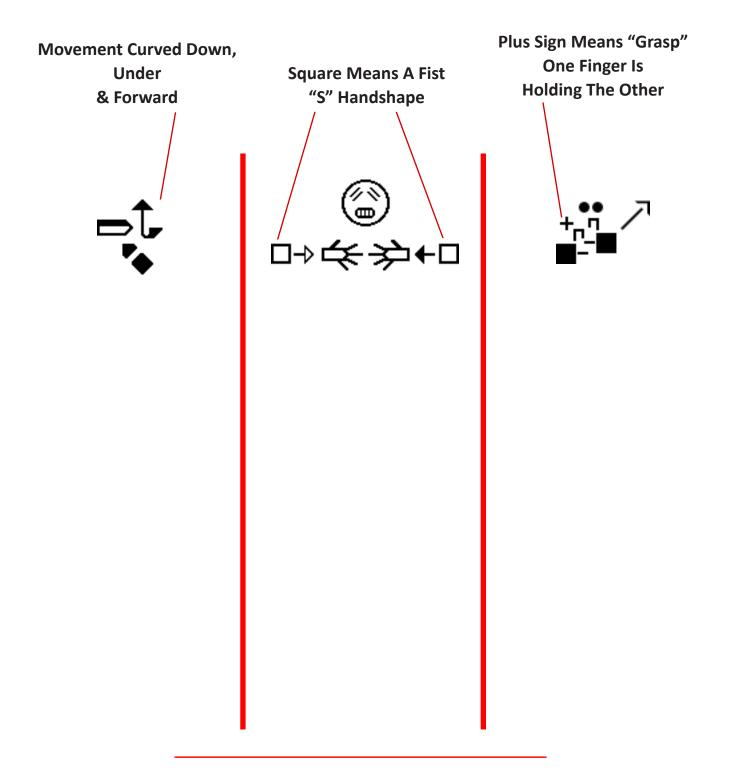
walk












You are now ready for the next book:

Goldílocks & The Three Bears SignWriting Level 2







A SígnWrítíng Book

**The SignWriting Literature Project** Deaf Action Committee For SignWriting (DAC) P.O. Box 517 • La Jolla • CA. • 92038-0517 • USA DAC@SignWriting.org • www.SignWriting.org